

Uniti

Third Quarter 2019 Financial Results Conference Call Presentation

November 7, 2019

Safe Harbor

Certain statements in this presentation may constitute forward-looking statements within the meaning of the Private Securities Litigation Reform Act of 1995, as amended from time to time. Those forward-looking statements include all statements that are not historical statements of fact, including, without limitation, those regarding impacts to our lease with Windstream Holdings, Inc. (together with its subsidiaries "Windstream") as a result of its pending bankruptcy, our business strategies, growth prospects, industry trends, sales opportunities, operating and financial performance, the closings and anticipated benefits of the ANS transaction, and our 2019 financial outlook.

Words such as "anticipate(s)," "expect(s)," "intend(s)," "estimate(s)," "foresee(s)," "plan(s)," "believe(s)," "may," "will," "would," "could," "should," "seek(s)" and similar expressions, or the negative of these terms, are intended to identify such forward-looking statements. These statements are based on management's current expectations and beliefs and are subject to a number of risks and uncertainties that could lead to actual results differing materially from those projected, forecasted or expected. Although we believe that the assumptions underlying the forward-looking statements are reasonable, we can give no assurance that our expectations will be attained. Factors which could materially alter our expectations include, but are not limited to, the future prospects of our largest customer. Windstream Holdings, which, following a finding that it is in default of certain of its debt, on February 25, 2019, filed a voluntary petition for relief under Chapter 11 of the Bankruptcy Code; our ability to continue as a going concern if Windstream Holdings were to successfully reject the Master Lease, recharacterize the Master Lease, or be unable or unwilling to perform its obligations under the Master Lease, including its obligation to make monthly lease payments; the ability and willingness of our customers to meet and/or perform their obligations under any contractual arrangements entered into with us, including master lease arrangements; the ability of our customers to comply with laws, rules and regulations in the operation of the assets we lease to them; the ability and willingness of our customers to renew their leases with us upon their expiration, and the ability to reposition our properties on the same or better terms in the event of nonrenewal or in the event we replace an existing tenant; the adverse impact of litigation affecting us or our customers; our ability to renew, extend or obtain contracts with significant customers (including customers of the businesses we acquire); the availability of and our ability to identify suitable acquisition opportunities and our ability to acquire and lease the respective properties on favorable terms; the risk that we fail to fully realize the potential benefits of acquisitions or have difficulty integrating acquired companies; our ability to generate sufficient cash flows to service our outstanding indebtedness; our ability to access debt and equity capital markets; the impact on our business or the business of our customers as a result of credit rating downgrades and fluctuating interest rates; our ability to retain our key management personnel; our ability to qualify or maintain our status as a real estate investment trust ("REIT"); changes in the U.S. tax law and other state, federal or local laws, whether or not specific to REITs; covenants in our debt agreements that may limit our operational flexibility; other risks inherent in the communications industry and in the ownership of communications distribution systems, including potential liability relating to environmental matters and illiquidity of real estate investments; the risk that the agreements relating to our pending transactions may be modified or terminated prior to closing; the risks related to satisfying the conditions to our pending transactions; and additional factors described in our reports filed with the SEC. Uniti expressly disclaims any obligation to release publicly any updates or revisions to any of the forward-looking statements set forth in this presentation to reflect any change in its expectations or any change in events, conditions or circumstances on which any statement is based.

This presentation may contain certain supplemental measures of performance that are not required by, or presented in accordance with, accounting principles generally accepted in the United States ("GAAP"). Such measures should not be considered as alternatives to GAAP. Further information with respect to and reconciliations of such measures to the nearest GAAP measure can be found herein.

- Uniti's Priorities
- Third Quarter 2019 Financial Results
- 2019 Updated Outlook
- ANS Connect Transaction
- Q&A



Uniti's Priorities

- Recurring REITable Revenue with High Margin, Low Churn
 - Optimization of Portfolio Continues
 - Continued Investment in Uniti Leasing
 - Lit to Dark Fiber Conversions
 - Transition of Certain Assets at Uniti Fiber to Uniti Leasing

Execution of Lease-Up on Anchor Builds

- Nearing Completion of Major Dark Fiber and Small Cell Development Projects
- Expect Lease-Up Activity at Towers to Ramp Entering 2020

Proprietary M&A Transaction Opportunities

- Sale Leaseback and OpCo/PropCo Structures
- Transformative Opportunities
- Bolt-on Acquisitions
- Revenue Diversification and Credit Quality of Customer Base
 - Mediation Negotiations with Windstream and its Creditors Ongoing
 - ~60% of Revenues Under Contract at Uniti Fiber are Investment Grade⁽¹⁾

Focused on Initiatives to Drive a Healthier Infrastructure Valuation

Optimizing Uniti's Portfolio of Assets

_	2019 Current Outlook ⁽¹⁾	Sale of LATAM Towers/ Ground Lease ⁽²⁾	Bluebird Transaction ⁽²⁾	Non-Strategic Operations ^{(2) (3)}	2019 Adjusted ⁽²⁾
Uniti Leasing Revenue	\$716	-	\$14	-	\$730
Uniti Towers Revenue	15	(3)	-	-	12
Uniti Fiber Revenue	322	-	(8)	(46)	268
Talk America Services Revenue	10	-	-	(10)	-
Total Uniti Revenue	\$1,064	(\$3)	\$6	(\$57)	\$1,010
Adjusted EBITDA Margin %	77%				81%
Recurring Revenue % of Total Revenue	93%				~ 99%
Recurring Revenue % with Churn <0.5% ⁽⁴⁾	82%				87%
Average Remaining Contract Term ⁽⁵⁾	~ 9 Years				~ 9 Years

Note: Amounts may not foot due to rounding.

- (1) 2019 Current Outlook is based on the mid-point of 2019 Outlook range provided in the Company's Earnings Release dated November 7, 2019. Assumes the Windstream lease continues in full force and effect, and that Windstream continues to make all lease payments on time and in accordance with the Master Lease's general terms.
- (2) 2019 adjusted assumes the sale of the LATAM tower portfolio, sale of the U.S. ground lease business, Bluebird transaction and sale of the Uniti Fiber Midwest operations all occurred on January 1, 2019. 2019 adjusted also assumes that Uniti discontinued Talk America Services, DOT/ITS construction, and equipment sales as of January 1, 2019. No other changes to financial information or transactions have been assumed. 2019 adjusted results have not been prepared in accordance with Article 11 of Regulation S-X.



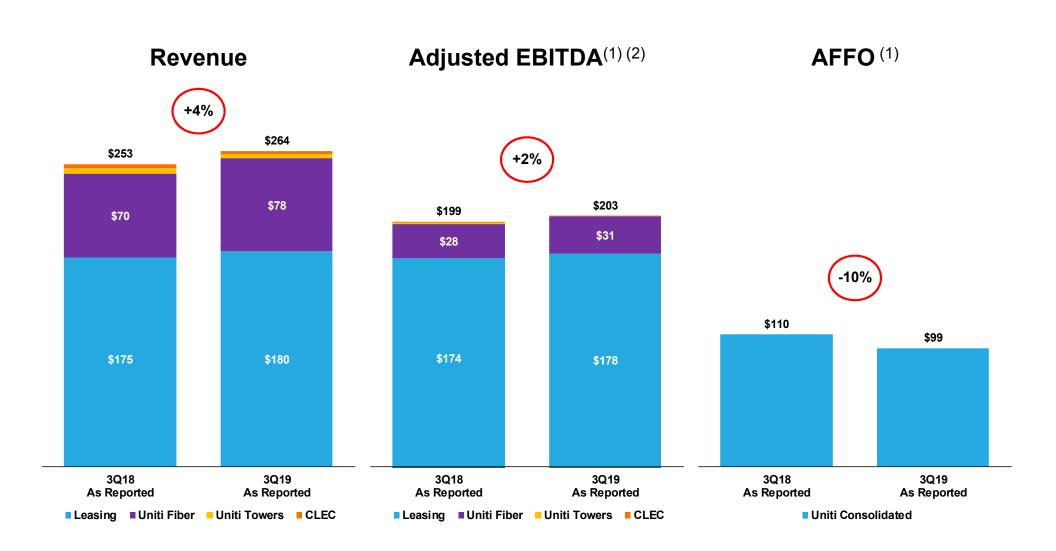
(5)

- (3) Includes DOT/ITS construction, equipment sales, and Talk America Services.
- (4) Does not include revenue from lit backhaul, construction projects, and non-strategic operations.

Reflects revenues under contract as of September 30, 2019. Contracts are subject to termination under certain conditions and/or may not be renewed. Actual revenues under contract could vary materially.

Third Quarter 2019 Consolidated Results

(\$ in millions)



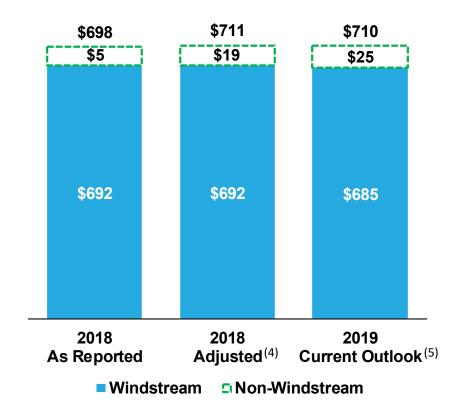
Solid Operational Results Across All Business Units

(\$ in millions)



Leasing Revenue⁽²⁾

Leasing Adjusted EBITDA⁽³⁾



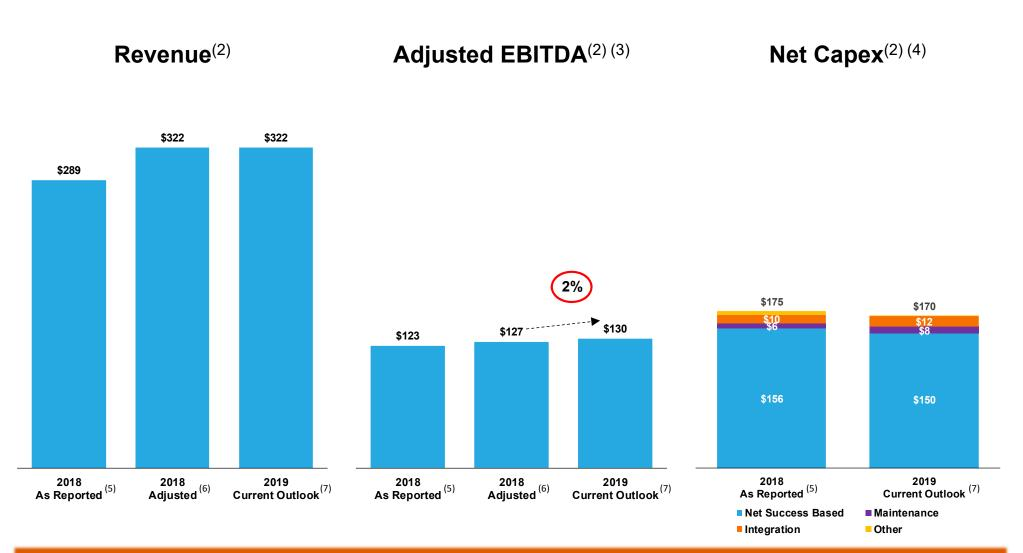
Leasing Activity Continues to Build

- (1) 2019 Outlook is based on the mid-point of 2019 Outlook range provided in the Company's Earnings Release dated November 7, 2019.
- (2) Non-Windstream includes \$1.6 million of non-cash revenue in 2018 As Reported, \$3.8 million in 2018 Adjusted, and \$4.2 million in 2019 Outlook.
- (3) See Appendix for a reconciliation of Adjusted EBITDA to Net Income, the most closely comparable GAAP metric.

(5) 2019 Current Outlook includes the Bluebird transaction, which closed on August 30, 2019, and assumes the Windstream lease continues in full force and effect, and that Windstream continues to make all lease payments on time and in accordance with the Master Lease's general terms.

^{(4) 2018} adjusted revenue and Adjusted EBITDA are adjusted for the impact of the TPx, CenturyLink, CableSouth, and National MSO dark fiber lease transactions as if the transactions had closed on January 1, 2018. No other changes to financial information or transactions have been assumed. 2018 adjusted results have not been prepared in accordance with Article 11 of Regulation S-X.

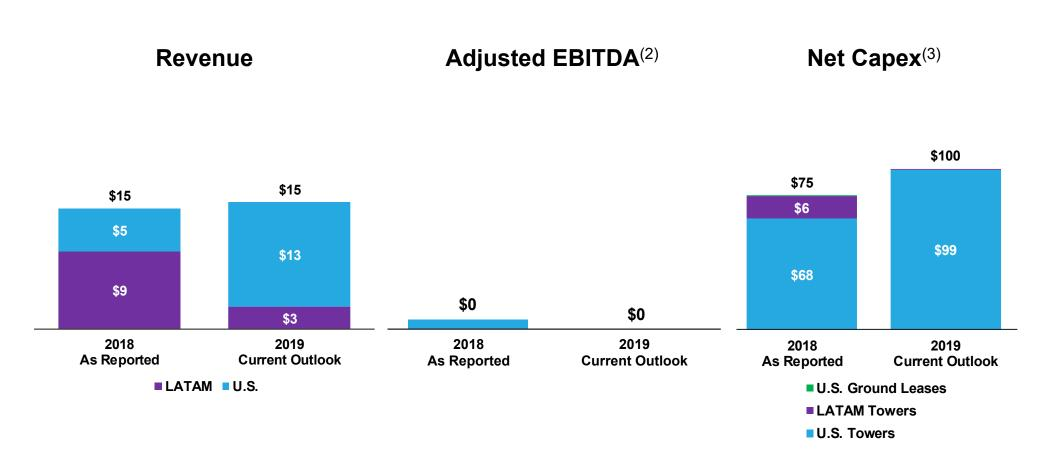
(\$ in millions)



Continued Strong Demand for Dark Fiber and Small Cell Opportunities

- (1) 2019 Outlook is based on the mid-point of 2019 Outlook range provided in the Company's Earnings Release dated November 7, 2019.
- (2) Revenue, Adjusted EBITDA, and Net Capex are net of intercompany eliminations related to the ITS transaction.
- (3) See Appendix for a reconciliation of Adjusted EBITDA to Net Income, the most closely comparable GAAP metric.
- (4) Net Capex is defined as gross capital expenditures less up-front payments from customers.
- (5) Reflects the results of ITS from the time of closing on October 19, 2018.
- (6) 2018 adjusted revenue and Adjusted EBITDA are adjusted for the impact of ITS as if the transaction had closed on January 1, 2018. No other changes to financial information or transactions have been assumed. 2018 adjusted results have not been prepared in accordance with Article 11 of Regulation S-X.
- (7) 2019 Current Outlook includes the sale of Unit Fiber's Midwest operations, which closed on August 30, 2019. Excluding the sale of Uniti Fiber's Midwest operations, 2019 Outlook revenue and Adjusted EBITDA y/y growth to 2018 Adjusted would have been approximately 1% and 5%, respectively.

(\$ in millions)

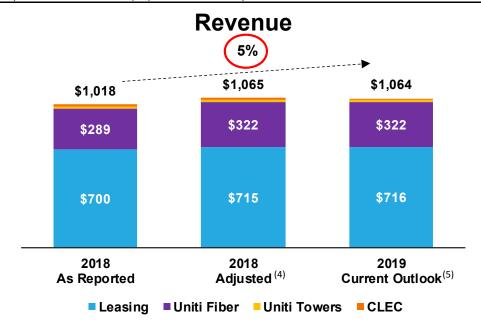


Expect to Construct ~240 Towers in the U.S. in 2019

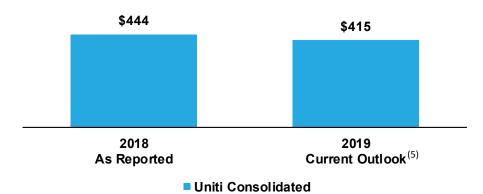


Full Year 2019 Consolidated Outlook⁽¹⁾

(\$ in millions, except per share data)



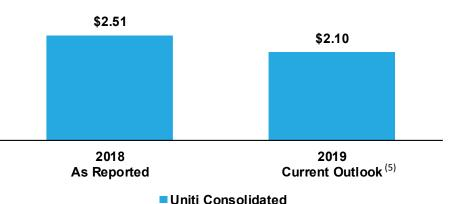
AFFO⁽²⁾



Adjusted EBITDA^{(2) (3)} 2% \$817 \$819 \$803 \$127 \$130 \$123 \$711 \$710 \$698 2018 2018 2019 Adjusted⁽⁴⁾ As Reported Current Outlook⁽⁵⁾

Leasing Uniti Fiber Uniti Towers CLEC

AFFO/Diluted Share⁽²⁾



All Operating Segments Performing Well

- (1) 2019 Outlook is based on the mid-point of 2019 Outlook range provided in the Company's Earnings Release dated November 7, 2019.
- (2) See Appendix for a reconciliation of non-GAAP metrics to the most closely comparable GAAP metric.
- (3) Segment amounts do not foot to total as consolidated Adjusted EBITDA is net of corporate expenses of \$22 million and \$26 million in 2018 and 2019 Outlook, respectively.
- (4) 2018 adjusted revenue and Adjusted EBITDA are adjusted for the impact of the ITS, TPx, CenturyLink, CableSouth, and National MSO dark fiber lease transactions as if the transactions had closed on January 1, 2018. No other changes to financial information or transactions have been assumed. 2018 adjusted results have not been prepared in accordance with Article 11 of Regulation S-X.
- (5) 2019 Current Outlook includes the Bluebird transaction and the sale of Unit Fiber's Midwest operations, which closed on August 30, 2019, transaction related costs and other items reported year-to-date, and other business unit level revisions, including discontinued products and services. 2019 Current Outlook also assumes the Windstream lease continues in full force and effect, and that Windstream continues to make all lease payments on time and in accordance with the Master Lease's general terms.

Reconciliation of 2019 Prior Outlook to Current Outlook⁽¹⁾

\$ in millions, except per share data

	Uniti Revenue	Uniti Adjusted EBITDA ⁽²⁾	Uniti AFFO ⁽²⁾	Uniti AFFO/Share ⁽²⁾
Full Year 2019 Midpoint Prior Outlook	\$1,074	\$819	\$417	\$2.10
Bluebird Transaction – Timing of Closing	2	1	2	0.01
Uniti Fiber – Core Revenue Permitting Delays ⁽³⁾	(3)	(2)	(2)	(0.01)
Uniti Fiber – Non-Core Construction and Equipment Sales ⁽⁴⁾	(10)	(2)	(2)	(0.01)
Other	1	1	1	0.01
Full Year 2019 Midpoint Current Outlook	\$1,064	\$817	\$415	\$2.10

Note: Amounts may not foot due to rounding.

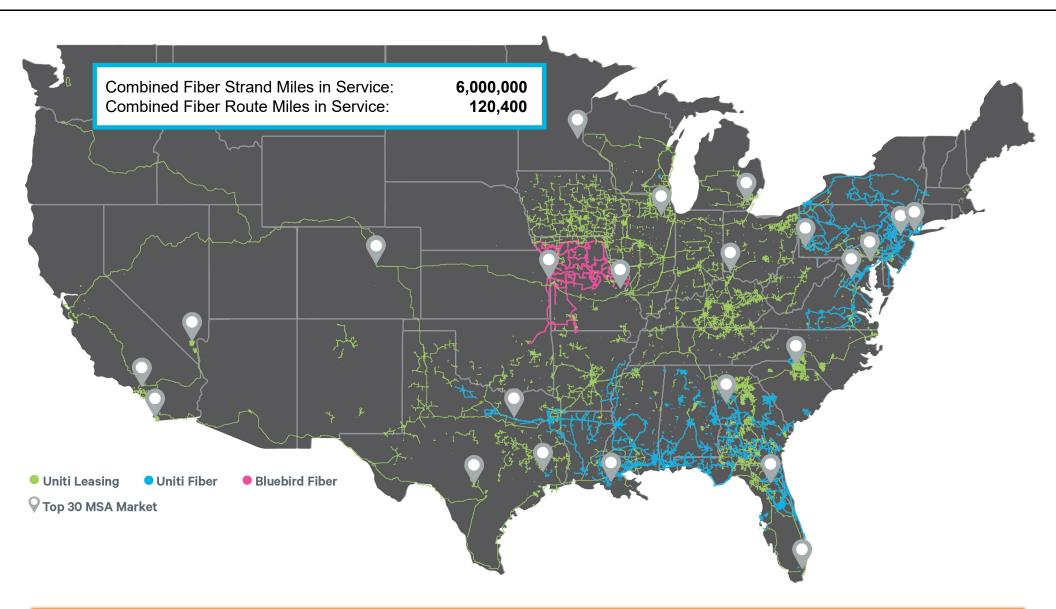
(1) 2019 Prior and Current Outlook assume the Windstream lease continues in full force and effect, and that Windstream continues to make all lease payments on time and in accordance with the Master Lease's general terms.

(2) See Appendix for a reconciliation of non-GAAP metrics to the most closely comparable GAAP metric.

(3) Relates to delay in receiving timely permits for Air Force Base government project.

(4) Primarily equipment and DOT/ITS construction related revenues.

Combined Network Footprint



Top 5 Competitive Fiber Owner in 22 of the Top 30 Markets⁽¹⁾



ANS Connect ("ANS") Transaction Overview

- ANS Owns and Operates an 85 Mile "Last Mile" Fiber Network Across Georgia
 - Primarily Serves E-Rate Customers with Wholesale Capabilities
- Purchase Price of \$6.3 Million
 - ~ 8.1x 2019E Adjusted EBITDA
 - Potential for Cost Savings through Off-Net to On-Net Services
- Enhances Our Overall E-Rate Strategy Entering 2019-2020 E-Rate Season
 - Synergies with Prior Acquisition of ITS
- Transaction Closed on November 1, 2019

Expands & Strengthens E-Rate Customer Relationships



Uniti's Investment Highlights⁽¹⁾

Premier Portfolio of Infrastructure Assets

- ~ 6 Million Strand Miles of Fiber
- ~ 1,650 Small Cells Installed or in Backlog
- ~ 630 Towers
- Unique Provider of Full Suite of 5G Infrastructure Products
- Significant Opportunity for Further Lease-Up
 - ~ 70% of Fiber Unutilized⁽²⁾ and Current Tower Tenancy Ratio of ~ $1.1x^{(3)}$
 - ~ 75% of 3Q19 Bookings at Uniti Fiber are from Non-Wireless Opportunities
- Predictable Revenue and Cash Flow⁽¹⁾
 - ~ 99% of Uniti's Revenue is Recurring⁽⁴⁾
 - Nearly \$10 Billion of Revenues Under Contract with ~ 9 Years of Contract Term Remaining
 - ~ 87% of Uniti's Revenue has Monthly Churn of Less than $0.5\%^{(4)}$

Substantial Valuation Discount Relative to Infrastructure REITs



Uniti vs. REIT Metrics Benchmarking

	Uniti ⁽¹⁾	Publicly Traded Tower REITS ⁽²⁾	Publicly Traded Data Center REITS ⁽³⁾
Recurring Revenue % of Total Revenue	~ 99%	~ 90%	~ 95%
Enterprise Value/ 2019E Adjusted EBITDA ⁽⁴⁾	7.8x	25.8x	20.9x
Net Leverage	6.3x	5.6x	5.0x
2019E Adjusted EBITDA Margin	~ 80%	~ 63%	~ 53%
2019E Adjusted EBITDA Growth	~ 2%	~ 6%	~ 9%
Monthly Churn % ⁽⁵⁾	<0.5%	~ 0.1%	~ 0.6%
Maintenance Capex % ⁽⁶⁾	~ 1%	~ 3%	~ 2%
Capital Intensity % ⁽⁷⁾	~ 30%	~ 17%	~ 56%
Average Remaining Contract Term ⁽⁸⁾	~ 9 Years	~ 7 Years	~ 4 Years
Diversification of Tenants ⁽⁵⁾	Low	Low	Medium to High

Expect to Improve Key Metrics Compared to Other REITs

Note: Source of *REIT* metrics – internally developed.

(1) Data as of 9/30/19, unless otherwise noted. Excludes DOT/ITS construction, equipment sales, and Talk America Services.

(2) Includes: American Tower, Crown Castle, and SBA.

(3) Includes: CyrusOne, CoreSite Realty, QTS, Equinix, and Digital Realty.

(4) Based on market data as of November 1, 2019.

(5) Data is estimated.

Uniti

- (6) Represents total maintenance capex as a percentage of total revenue.
- (7) Represents total capex, less acquisition-related capex, as a percentage of total revenue.

(8) Reflects revenues under contract for Uniti as of September 30, 2019. Contracts are subject to termination under certain conditions and/or may not be renewed. Actual revenues under contract could vary materially. Assumes the Windstream lease continues in full force and effect, and that Windstream continues to make all lease payments on time and in accordance with the Master Lease's general terms.



Appendix

In Millions, except per share data

	Leasing	Uniti Fiber	Uniti Towers	CLEC	Uniti Consolidated
Revenue	\$716	\$319 - \$326	\$14 - \$16	\$10	\$1,059 - \$1,069
Adjusted EBITDA ⁽²⁾	\$710	\$125 - \$134	-	\$2	\$812 - \$821
Interest Expense, Net ⁽³⁾	-	-	-	-	\$390
Net Success-Based Capex	-	\$140 - \$160	\$95 - \$105	-	-
AFFO to Common Shareholder ⁽²⁾	-	-	-	-	\$411 - \$420
AFFO / Diluted Common Share ⁽²⁾	-	-	-	-	\$2.07 - \$2.12
Weighted-Average Common Shares Outstanding – Diluted	-	-	-	-	202

Note: Amounts may not foot due to rounding.

Uniti

(1) 2019 Outlook is based on the mid-point of 2019 Outlook range provided in the Company's Earnings Release dated November 7, 2019. Our 2019 outlook assumes the Windstream lease continues in full force and effect, and that Windstream continues to make all lease payments on time and in accordance with the Master Lease's general terms. Our outlook also includes the effect of the Bluebird transactions, transaction related costs and other items reported year-to-date, and other business unit level revisions, including discontinued products and services. Our current outlook excludes any future acquisitions, capital market transactions, and future transaction costs. Furthermore, our outlook is subject to adjustment based on the finalization of purchase price allocations related to acquisitions and other factors. Actual results could differ materially from these forward-looking statements.

(2) See Appendix for a reconciliation of non-GAAP metrics to the most closely comparable GAAP metric.

(3) Includes capitalized interest and amortization of deferred financing costs and debt discounts.

\$ in Millions

	Uniti 3Q18	Uniti 3Q19
Net (loss) income	\$4.2	(\$19.8)
Depreciation and amortization	112.7	101.2
Interest expense	80.4	104.7
Income tax benefit	(1.5)	(1.7)
EBITDA	\$195.9	\$184.3
Stock-based compensation	2.0	2.8
Transaction related costs & Other	1.3	15.5
Adjusted EBITDA	\$199.2	\$202.7

\$ in Millions

	2018					
	Leasing	Uniti Fiber	Uniti Towers	CLEC	Corporate	Uniti
Net (loss) income	\$359.3	\$19.6	(\$5.3)	\$1.0	(\$358.2)	\$16.5
Depreciation and amortization	337.1	105.1	6.7	2.0	0.8	451.7
Interest expense (income)	-	(0.7)	(0.5)	-	320.8	319.6
Income tax expense (benefit)	1.1	(5.8)	(0.2)	0.4	(0.9)	(5.4)
EBITDA	\$697.5	\$118.2	\$0.7	\$3.4	(\$37.4)	\$782.5
Stock-based compensation	-	1.3	0.5	-	6.3	8.1
Transaction related costs & Other	-	3.9	(0.9)	-	9.4	12.4
Adjusted EBITDA	\$697.5	\$123.4	\$0.4	\$3.4	(\$21.8)	\$802.9

0040

Uniti (1) Amounts may not foot due to rounding.

\$ in Millions

	Uniti 2018	Adjustments ⁽²⁾	Uniti 2018 Adjusted ⁽²⁾
Net income	\$16.5	\$6.9	\$23.4
Depreciation and amortization	451.7	6.2	457.9
Interest expense	319.6	1.6	321.2
Income tax expense (benefit)	(5.4)	0.3	(5.1)
EBITDA	\$782.5	\$14.9	\$797.3
Stock-based compensation	8.1	(0.1)	8.0
Transaction related costs & Other	12.4	1.2	13.6
Adjusted EBITDA	\$802.9	\$16.0	\$818.9



 Amounts may not foot due to rounding.
2018 adjusted results are adjusted for the impact of the TPx, CenturyLink, CableSouth, National MSO dark fiber lease, and ITS transactions as if they had closed on January 1, 2018. No other changes in financial information or transactions have been assumed.
2018 adjusted results have not been prepared in accordance with Article 11 of Regulation S-X. 20

in Millions	Uniti 3Q18	Uniti 3Q19	Uniti 2018
Net (loss) income attributable to common shares	\$2.1	(\$19.5)	\$8.0
Real estate depreciation and amortization	93.3	81.1	374.4
Gain on sale of real estate assets, net of tax ⁽²⁾	-	(0.2)	-
Participating securities' share in earnings	0.7	0.1	2.6
Participating securities' share in FFO	(0.7)	(0.3)	(2.6)
Adjustments for noncontrolling interests	(2.2)	(1.5)	(8.6)
FFO attributable to common shareholders	\$93.2	\$59.7	\$373.7
Transaction related costs	2.3	15.2	17.4
Change in fair value of contingent consideration	(0.2)	(3.0)	(3.7)
Amortization of deferred financing costs and debt discount	6.2	12.5	24.6
Stock based compensation	2.0	2.8	8.1
Non-real estate depreciation and amortization	19.5	20.1	77.4
Straight-line revenues	(3.5)	-	(15.0)
Maintenance capital expenditures	(1.0)	(1.5)	(5.7)
Amortization of discount on convertible preferred stock	0.7	-	3.0
Other non-cash items, net	(8.7)	(6.3)	(34.4)
Adjustments for noncontrolling interests	(0.4)	(0.7)	(1.5)
Adjusted FFO attributable to common shareholders	\$110.0	\$98.7	\$443.8

\$ in Millions

Uniti

	Leasing ⁽²⁾	Uniti Fiber ⁽²⁾	Uniti Towers ⁽²⁾	CLEC ⁽²⁾	Corporate ⁽²⁾	Uniti ⁽²⁾
Net (loss) income	\$422	\$15	\$15	-	(\$421)	\$31
Depreciation and amortization	278	114	6	2	-	401
Interest expense (income)	-	1	(1)	-	390	390
Income tax expense (benefit) ⁽³⁾	10	(7)	7	-	-	10
EBITDA	\$710	\$123	\$28	\$2	(\$31)	\$832
Stock-based compensation	1	2	1	-	6	10
Transaction related costs & Other ⁽⁴⁾	-	5	(28)	-	(2)	(25)
Adjusted EBITDA	\$710	\$130	\$0	\$2	(\$26)	\$817

2019 Current Outlook⁽²⁾

(1) Amounts may not foot due to rounding.

(2) 2019 Outlook is based on the mid-point of 2019 Outlook range provided in the Company's Earnings Release dated November 7, 2019. Our 2019 outlook assumes the Windstream lease continues in full force and effect, and that Windstream continues to make all lease payments on time and in accordance with the Master Lease's general terms. Our outlook also includes the effect of the Bluebird transactions, transaction related costs and other items reported year-to-date, and other business unit level revisions, including discontinued products and services. Our current outlook excludes any future acquisitions, capital market transactions, and future transaction costs. Furthermore, our outlook is subject to adjustment based on the finalization of purchase price allocations related to acquisitions and other factors. Actual results could differ materially from these forward-looking statements.

(3) Includes estimated taxes on undistributed taxable income and capital gains from the sale of our LATAM tower and U.S. ground lease portfolio.

() Includes pre-tax gain on sale of LATAM tower and U.S. ground lease portfolio, and gains on changes in fair value of contingent consideration through 3Q19.

in Millions	Uniti 2019 Outlook ⁽²⁾
Net income attributable to common shares	\$28
Real estate depreciation and amortization	321
Gain on sale of real estate assets, net of tax ⁽³⁾	(24)
Participating securities' share in earnings	1
Participating securities' share in FFO	(1)
Adjustments for noncontrolling interests	(6)
FFO attributable to common shareholders	\$318
Transaction related costs	29
Change in fair value of contingent consideration	(29)
Amortization of deferred financing costs and debt discount	43
Stock based compensation	10
Non-real estate depreciation and amortization	80
Straight-line revenues	-
Maintenance capital expenditures	(8)
Amortization of discount on convertible preferred stock	1
Taxes related to cancellation of debt	5
Other non-cash items, net	(32)
Adjustments for noncontrolling interests	(2)
Adjusted FFO attributable to common shareholders	\$415

⁽¹⁾ Amounts may not foot due to rounding.

^{(2) 2019} Outlook is based on the mid-point of 2019 Outlook range provided in the Company's Earnings Release dated November 7, 2019. Our 2019 outlook assumes the Windstream lease continues in full force and effect, and that Windstream continues to make all lease payments on time and in accordance with the Master Lease's general terms. Our outlook also includes the effect of the Bluebird transactions, transaction related costs and other items reported year-to-date, and other business unit level revisions, including discontinued products and services. Our current outlook excludes any future acquisitions, capital market transactions, and future transaction costs. Furthermore, our outlook is subject to adjustment based on the finalization of purchase price allocations related to acquisitions and other factors. Actual results could differ materially from these forward-looking statements. Represents gain on sale of LATAM tower and U.S. ground lease portfolio, net of tax of approximately \$5 million. 💮 Uniti

Non-GAAP Financial Measures

We refer to EBITDA, Adjusted EBITDA, Funds From Operations ("FFO") as defined by the National Association of Real Estate Investment Trusts ("NAREIT") and Adjusted Funds From Operations ("AFFO") in our analysis of our results of operations, which are not required by, or presented in accordance with, accounting principles generally accepted in the United States ("GAAP"). While we believe that net income, as defined by GAAP, is the most appropriate earnings measure, we also believe that EBITDA, Adjusted EBITDA, FFO and AFFO are important non-GAAP supplemental measures of operating performance for a REIT.

We define "EBITDA" as net income, as defined by GAAP, before interest expense, provision for income taxes and depreciation and amortization. We define "Adjusted EBITDA" as EBITDA before stock-based compensation expense and the impact, which may be recurring in nature, of transaction and integration related costs, costs associated with Windstream's bankruptcy, costs associated with litigation claims made against us, and costs associated with the implementation of our new enterprise resource planning system, collectively "Transaction Related and Other Costs", the write off of unamortized deferred financing costs, costs incurred as a result of the early repayment of debt, gains or losses on dispositions, changes in the fair value of contingent consideration and financial instruments, and other similar or infrequent items. We believe EBITDA and Adjusted EBITDA are important supplemental measures to net income because they provide additional information to evaluate our operating performance on an unleveraged basis. In addition, Adjusted EBITDA is calculated similar to defined terms in our material debt agreements used to determine compliance with specific financial covenants. Since EBITDA and Adjusted EBITDA are not measures calculated in accordance with GAAP, they should not be considered as alternatives to net income determined in accordance with GAAP.

Because the historical cost accounting convention used for real estate assets requires the recognition of depreciation expense except on land, such accounting presentation implies that the value of real estate assets diminishes predictably over time. However, since real estate values have historically risen or fallen with market and other conditions, presentations of operating results for a REIT that uses historical cost accounting for depreciation could be less informative. Thus, NAREIT created FFO as a supplemental measure of operating performance for REITs that excludes historical cost depreciation and amortization, among other items, from net income, as defined by GAAP. FFO is defined by NAREIT as net income attributable to common shareholders computed in accordance with GAAP, excluding gains or losses from real estate dispositions, plus real estate depreciation and amortization and impairment charges. We compute FFO in accordance with NAREIT's definition.

The Company defines AFFO, as FFO excluding (i) transaction and integration costs; (ii) Windstream bankruptcy and litigation related expenses; (iii) certain non-cash revenues and expenses such as stock-based compensation expense, amortization of debt and equity discounts, amortization of deferred financing costs, depreciation and amortization of non-real estate assets, straight line revenues, non-cash income taxes, and the amortization of other non-cash revenues to the extent that cash has not been received, such as revenue associated with the amortization of tenant capital improvements; and (iv) the impact, which may be recurring in nature, of the write-off of unamortized deferred financing fees, additional costs incurred as a result of early repayment of debt, taxes associated with tax basis cancellation of debt, gains or losses on dispositions, changes in the fair value of contingent consideration and financial instruments and similar or infrequent items less maintenance capital expenditures. We believe that the use of FFO and AFFO, and their respective per share amounts, combined with the required GAAP presentations, improves the understanding of operating results of REITs among investors and analysts, and makes comparisons of operating results among such companies more meaningful. We consider FFO and AFFO to be useful measures for reviewing comparative operating performance. In particular, we believe AFFO, by excluding certain revenue and expense items, can help investors compare our operating performance between periods and to other REITs on a consistent basis without having to account for differences caused by unanticipated items and events, such as transaction and integration related costs. The Company uses FFO and AFFO, and their respective per share amounts, only as performance measures, and FFO do not purport to be indicative of cash available to fund our future cash requirements. While FFO and AFFO are relevant and wetens, such as transaction and integration related costs. The Company uses FFO and AF

Further, our computations of EBITDA, Adjusted EBITDA, FFO and AFFO may not be comparable to that reported by other REITs or companies that do not define FFO in accordance with the current NAREIT definition or that interpret the current NAREIT definition or define EBITDA, Adjusted EBITDA and AFFO differently than we do.

4G: The fourth generation of cellular wireless standards that is widely deployed by cellular operators today with the ability to transport data at rates up to 100 MBPS Internet access for mobile users.

5G: The fifth generation of cellular wireless standards that is in trial stages today, with expected wide scale deployment over the next couple of years, and has the ability to transport data at rates up to 1 GBPS for initially stationary users and eventually mobile users.

Adjusted EBITDA: Adjusted EBITDA is defined as EBITDA before stock-based compensation expense and the impact, which may be recurring in nature, of Transaction Related and Other Costs, the write off of unamortized deferred financing costs, costs incurred as a result of the early repayment of debt, gains or losses on dispositions, changes in the fair value of contingent consideration and financial instruments, and other similar or infrequent items.

Backbone: A major fiber optic network that interconnects smaller networks including regional and metropolitan networks. It is the through-portion of a transmission network, as opposed to laterals and spurs which branch off to connect customer locations.

Bandwidth Infrastructure: Lit and dark bandwidth provided over fiber networks. These services are commonly used to transport telecom services, such as wireless, data, voice, Internet and video traffic between locations. These locations frequently include cellular towers, network-neutral and network specific data centers, carrier hotels, mobile switching centers, CATV head ends and satellite uplink sites, ILEC central offices, and other key buildings that house telecommunications and computer equipment. Bandwidth Infrastructure services that are lit (i.e., provided by using optronics that "light" the fiber) include Ethernet and Wavelength services. Bandwidth Infrastructure services that are not lit are sold as dark-fiber capacity.

Cell Site: A site where antennae and electronic communications equipment are placed on a radio mast or tower generally 200 to 400 feet above the ground to create a cell in a cellular network. A cell site is composed of a tower or other elevated structure for mounting antennae, and one or more sets of transmitter/receiver transceivers, digital signal processors, control electronics, a GPS receiver, regular and backup electrical power sources, and sheltering.

Churn: Decline in MRR, such as disconnects, bandwidth downgrades, and price reductions. Includes decline in MRR related to lit backhaul sites converting to dark fiber.

Conduit: A pipe, usually made of metal, ceramic or plastic, that protects buried fiber optic cables.

Core Revenue: Represents revenue principally generated from leasing and lit services of the fiber network, as well as revenues that are ancillary to the fiber network, including managed services.

Dark Fiber: Fiber that has not yet been connected to telecommunications transmission equipment or optronics and, therefore, has not yet been activated or "lit".

Enterprise Value: Net Debt plus fair value of preferred equity plus market value of outstanding common stock and OP units.

Ethernet: Ethernet is the standard local area network (LAN) protocol. Ethernet was originally specified to connect devices on a company or home network as well as to a cable modem or DSL modem for Internet access. Due to its ubiquity in the LAN, Ethernet has become a popular transmission protocol in metropolitan, regional and long haul networks as well.

Fiber Optics: Fiber, or fiber optic cables, are thin filaments of glass through which light beams are transmitted over long distances.

Fiber Strand Miles: Fiber strand miles are the number of route miles in a network multiplied by the number of fiber strands within each cable on the network. For example, if a ten mile network segment has a 24 count fiber installed, it would represent 10 x 24 or 240 fiber miles.

FTT (Fiber-to-the-Tower): FTT are laterals or spurs that connect cell sites to the wider terrestrial network via fiber optic connections.

Gross Installs: MRR related to services that have been installed and are billable in a given period. Includes MRR related to new services installed and bandwidth upgrades.

Integration Capex: Capital expenditures made specifically with respect to recent acquisitions that are essential to integrating acquired companies in our business.

Lateral/Spur: An extension from the main or core portion of a network to a customer's premises or other connection point.

LTE Network: Long-term evolution network can be used to provide 4G cellular networks that are capable of providing high speed (up to 100 Mbps) cellular data services.

Maintenance Capex: Capital expenditures related to maintaining and preserving the existing network and related equipment.

Mbps: A measure of telecommunications transmission speed. One megabit equals one million bits of information.

Mobile Switching Centers: Buildings where wireless service providers house their Internet routers and voice switching equipment.

Monthly Churn Rate: Monthly churn rate is calculated as monthly Churn divided by MRR on the last day of the preceding period.

MRR (Monthly recurring revenue): Monthly recurring revenue generated based on the price that the customer is expected to pay, including monthly revenue related to the amortization of upfront payments by customers. Our presentation of MRR is not a guarantee of future revenues and should not be viewed as a predictor of future annual revenues.

Net Debt: Principal amount of debt outstanding, less unrestricted cash and cash equivalents.

Net Secured Debt: Principal amount of secured debt outstanding, less unrestricted cash and cash equivalents.

Net Success-Based Capex: Success-Based Capex less associated upfront customer payments. Does not include net capital expenditures related to integration, maintenance, and other, such as IT-related capex.

NOC: Network operations center is a location that is used to monitor networks, troubleshoot network degradations and outages, and ensure customer network outages and other network degradations are restored.

Nodes: Points on a network that can receive, create, or transmit communication services.

NRC (non-recurring charge): Upfront customer payments that are primarily associated with an executed fiber-related contract that utilizes either newly constructed or already owned fiber, and the fiber is intended to be owned by Uniti on a long-term basis.

Optronics: Various types of equipment that are commonly used to light fiber. Optronics include systems that are capable of providing Ethernet, Wavelengths, and other service over fiber optic cable.

Recurring Revenue: Revenue recognized for ongoing services based on the price that the customer is expected to pay, including revenue recognized related to the amortization of upfront payments by customers, at a given point in time.

Revenues Under Contract: Total revenue contract value entitled to be received pursuant to existing contracts, some of which may be past their expiration date and currently on a month to month basis. A portion of these contracts are subject to renewal each year, and there can be no assurances that the contracts will be renewed at all or, if they are renewed, that the renewal will not provide for lower rates.

Route miles: Route miles are the length, measured in non-overlapping miles, of a fiber network. Route miles are distinct from fiber strand miles, which is the number of route miles in a network multiplied by the number of fiber strands within each conduit on the network.

Sales Bookings: MRR in a given period relating to orders that have been signed by the customer and accepted by order management.

Small Cells: A site where antennae, electronic communications equipment and power are placed on a utility pole, street light pole or other structure that are generally 25 feet from the ground to create a cell with a smaller radius than that of a Cell Site. By reducing the distance between the antennae, electronic communication equipment and mobile user equipment, small cells can transport data at faster speeds than from a Cell Site. Small cells are connected the cellular network by fiber to a close Cell Site.

Success-Based Capex: Gross capital expenditures related to installing existing or anticipated contractual customer service orders. Does not include capital expenditures related to integration, maintenance, and other, such as IT-related capex.

Switch: A switch is an electronic device that selects the path that voice, data, and Internet traffic take or use on a network.

Tower: A free standing tower made of steel generally 200 to 400 feet above the ground with a triangular base and three to four sides built on leased parcels of land. Most towers can accommodate Multiple Cell Sites (and multiple tenants).

Transport: A telecommunication service to move data, Internet, voice, video, or wireless traffic from one location to another.

Wavelength: A channel of light that carries telecommunications traffic through the process of wavelength division multiplexing.

